

Chapter Officer Elections



www.springlake-earth.ffanow.org

Newsletter

August, 2020







... Regarless of how it happens



Lpcming Dates

August 1ª Day pf Class

August Deadline for Lamb, Goat tags and

Heifer UN Fall Validation

August Tri State Fair, South Plains Fair, West

Texas Fair and State Fair Livestock

Show entries due

September 14 Plainview District Meeting











FOR ANIMALS. FOR HEALTH. FOR YOU.







NO ONE IS SIGNING UP

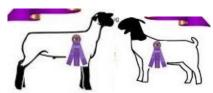
Registration for the fall

Certifications is open If you are interested in the Machinery, Feedmill, and Skills Certifications and going to be a Junior or Senior and want to go through this program, pickup a registration form from the ag office.

Tentative Dates are

Enrollment Deadline- prior to toSeptember 18 (it will close because of numbers before the 18th) CAT Training October 19-23 Feed mill Training- Oct 26-30 Testing Nov 9-13





Lets show Lambs and Goats --- sales are ongoing and its time to put those projects on feed. We need more competition in the show ring. Don't miss the opportunity

ATTENTION!

Lamb and Goat Validation Tag Orders will be taken in August. Get your tags ordered when that opens up August 1st.



Continue to update

Its easier to keep books as you go than to play catchup



In June 2020, the ACT announced that they would be adding new fall test dates in response to the COVID-19 pandemic.

2020-21 ACT Test Dates & Registration Deadlines

ISTRATION DEAGIINES

Test Date Registration

Deadline

12-Sep-20	14-Aug-20
13-Sep-20	TBD
19-Sep-20	TBD
10-Oct-20	TBD
17-Oct-20	TBD
24-Oct-20	18-Sep-20
25-Oct-20	TBD
12-Dec-20	6-Nov-20
6-Feb-21	8-Jan-21
17-Apr-21	12-Mar-21
12-Jun-21	7-May-21
July 17, 2021*	18-Jun-21



Scholarships

Srs, ACT is a scorable part of the Texas FFA Scholarship Application. If you are planning on applying and have not taken the ACT, you are behind.

Jrs, now is the time to start working on the Texas FFA Scholarhsip Application and the ACT score is important. Now is the time to start taking the ACT. Don't wait.





Already saving pictures for

next year's poster. JUST ONE thing could land you there



m.theaet.com recordbooks

made easy.. from your smartphone

SAE Plans need to updated, New plans opened, and old enterprises closed out. Journals need to be updated as well



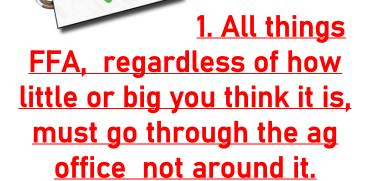
We continue to use the remind system to communicate through text messaging of things coming up and deadlines. All members AND parents are encouraged to subscribe to this

service. Text @9b748 to 81010



Policy










Alan Been Ag Science Dept abeen@springlake-earth.org

PO Box 130 Earth, TX 79031 www.springlake-earth.ffanow..org

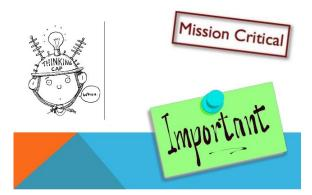
(806) 257-3310 - 417 (806) 638-7901



State Fair Canceled in 2020



COMMUNICATION IS CRITICAL TO SUCCESS





If you need to certify and/or recertify because of age now is a good time to get it done.

QUALITY COUNTS ENROLLMENT

- 1. Go to: https://www.texaslivestockvalidation.com/qc/qcregister.aspx
- 2. Register with your information
 - a. It is very important to choose BOTH your 4-H and FFA chapter regardless of which you think you will show through!
 - b. You will need to enter your DOB and Phone Number in the format provided.
 - On Android devices, you will need type the hyphens and dashes.
- 3. Click Submit Registration
- 4. This will trigger an email from dottie.goebel@ag.tamu.edu to keep for your records.
 - Do not delete this email as it contains a Return Link that you will NEED to come back to the course at any time.
- 5. Staying on the website, click Proceed to Curriculum
- You will be directed to the curriculum website. If you have an existing login from another course on this website (ie. Leading the Legacy Course, Master Gardeners, etc.), feel free to log in with your existing login credentials! If using an existing login, please login and skip to Step 11.
 - There is a "Forgot Password" option if needed.
- If you do not have an existing login, click Create New Account under "Is this your first time here?" on the right side of the screen.
 - a. You may have to scroll down to see this if using a mobile device.
 - b. Though you do have to create another login on a separate website, this is necessary to be able to leave and come back to the curriculum as many times as needed!
- 8. Create username and password and complete login details.
 - You will have to use unique email addresses for each account. This means that siblings
 registering for the course will need separate email addresses (personal, parents', and
 school email are acceptable).
- 9. Click Create My New Account
- 10. You will receive an email from noreply@agrilife.remote-learner.net. You will need to verify your email address by clicking the link in the email. This will open a new webpage.
- 11. Select QUALITY COUNTS CURRICULUM from the menu under 4-H Youth Development
- 12. Click Quality Counts
- 13. Click Enroll Me
- 14. Select Age Bracket according to your school grade as of August 31 of the current year.
- 15. Click the course link that follows.
- 16. Begin Course! The course will take approximately 2 hours to complete.
- 17. You may leave and come back to the course as needed using the Return Link (Step 4a).
- 18. Once you complete the course, you will click Proceed to Test.
- You must complete the exam once you start it, but can take it as many times as needed to achieve an 80% or higher.
- 20. Once passed, your verified Quality Counts number is ready for livestock show entries!

